

Office of Planning & Research

Academic Year 2019-20

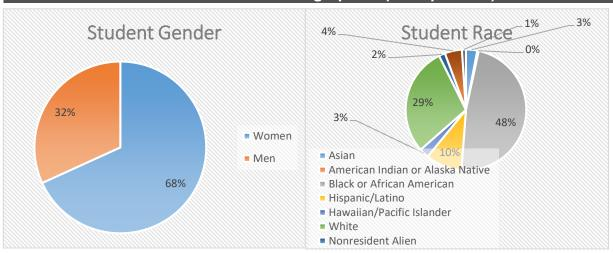
Enrollment Report

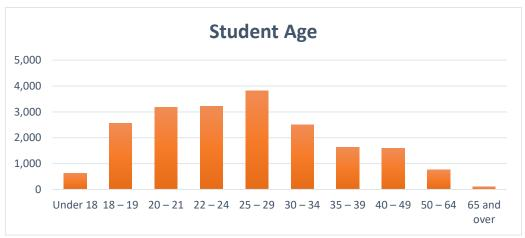


Table of Contents

	page no.
Student Demographics Gender Ethnicity Age	1
General Statistics Full-time/Part-time Status Scheduled Credit Hours/ FTE's Campus	2
Enrollment by Admission Status	3
Enrollment by Classification	3
Enrollment by Division	4
Enrollment by Award	4
Enrollment by Course Location, SCH	5
Top Ten Most Popular Majors	6
College-wide Enrollment by Program	7

Student Demographics (Unduplicated)

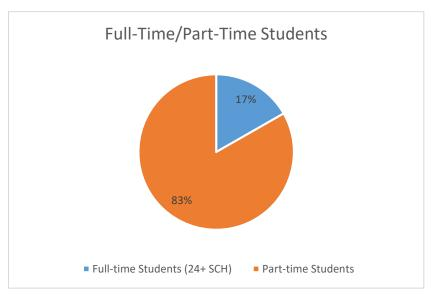


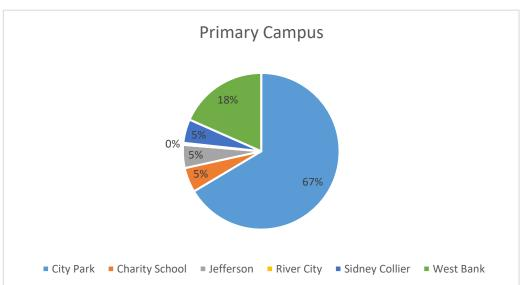


2019-20		
Number	Percent	
13,642	68%	
6,359	32%	
604	3%	
78	0%	
9,560	48%	
1,943	10%	
521	3%	
5,828	29%	
333	2%	
920	5%	
214	1%	
20,001	100%	
	Number 13,642 6,359 604 78 9,560 1,943 521 5,828 333 920 214	

	2019-20 Last Term		
Age	Number	Percent	
Under 18	633	3%	
18 – 19	2,551	13%	
20 – 21	3,182	16%	
22 – 24	3,215	16%	
25 – 29	3,826	19%	
30 – 34	2,503	13%	
35 – 39	1,627	8%	
40 – 49	1,595	8%	
50 – 64	768	4%	
65 and over	101	1%	
Total	20,001	100%	
Average Age	27.9		

General Statistics (Unduplicated)



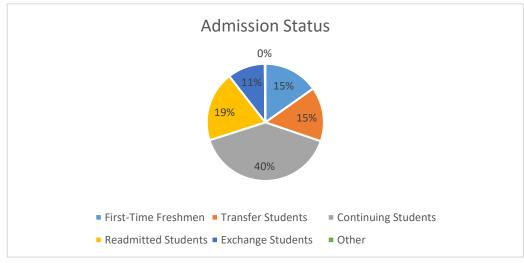


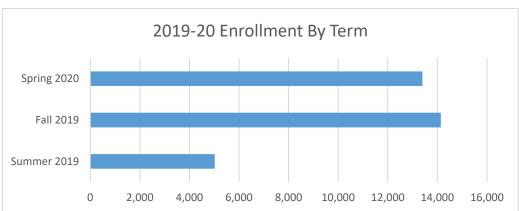
	2019-20		
Full-Time/Part-Time Status	Number	Percent	
Full-time Students (24+ SCH)	3,349	17%	
Part-time Students	16,652	83%	

Total Credit Enrollment	20,001	100%
FTE (based on 24 SCH)	11,523	
SCH	276,543	

		2019-20 Last Terr		
Campus		Number	Percent	
City Park		13,290	66%	
Charity School		1,019	5%	
Jefferson		955	5%	
River City		82	0%	
Sidney Collier		979	5%	
West Bank	•	3,676	18%	
Enrollment		20,001	100%	

Enrollment by Admission Status (Unduplicated) & Term

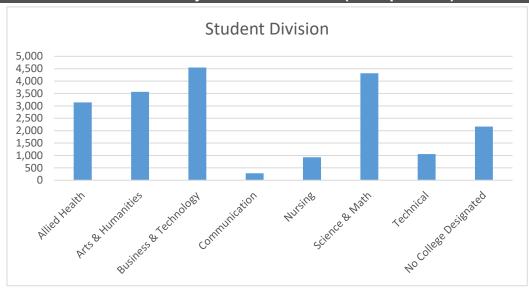


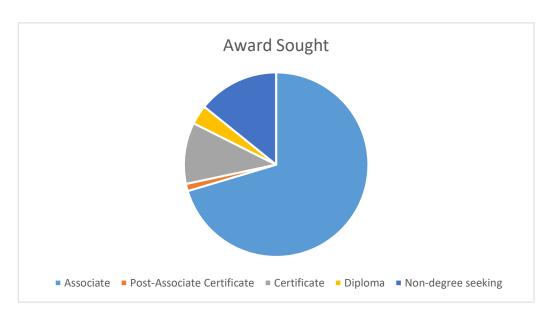


	2019-20 First Term		
Admission Status	Number	Percent	
First-Time Freshmen	3,042	15%	
Transfer Students	3,003	15%	
Continuing Students	7,971	40%	
Readmitted Students	3,875	19%	
Exchange Students	2,084	10%	
Other	26	0%	
Total	20,001	100%	

	2019-20		
Term of Enrollment	Number	Percent	
Summer 2019	5,021	25%	
Fall 2019	14,140	71%	
Spring 2020	13,402	67%	
Winter 2020	272	1%	
Total	20,001	100%	

Enrollment by Division & Award (Unduplicated)

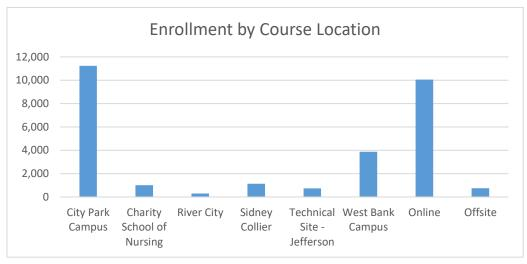


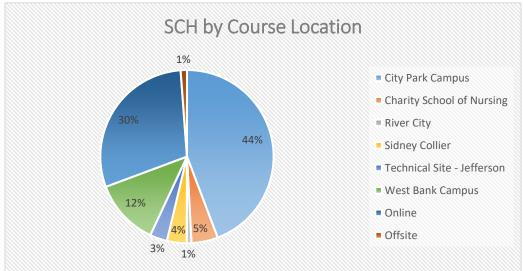


	2019-20 Last Terr		
Division	Number	Percent	
Allied Health	3,143	16%	
Arts & Humanities	3,564	18%	
Business & Technology	4,548	23%	
Communication	282	1%	
Nursing	925	5%	
Science & Math	4,318	22%	
Technical	1,057	5%	
No College Designated	2,164	11%	
College Total	20,001	100%	

	2019-20 Last Term		
Award	Number	Percent	
Associate	14077	70%	
Post-Associate Certificate	253	1%	
Certificate	2151	11%	
Diploma	680	3%	
Non-degree seeking	2840	14%	
College Total	20,001	100%	

Enrollment by Course Location/Class Campus

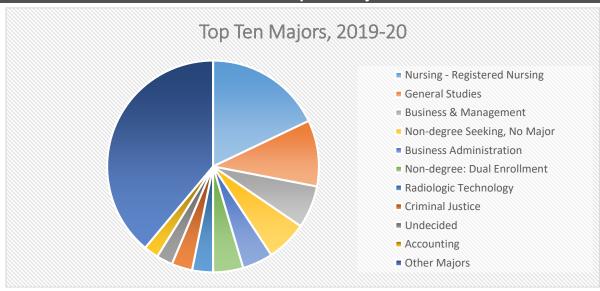




2019-20	Enrollment by Course Location		Course Location 1		SCH by Loca	
Campus	Number	Percent	SCH	Percent		
City Park Campus	11,234	39%	122,318	44%		
Charity School of Nursing	1,007	3%	13,658	5%		
River City	302	1%	2,431	1%		
Sidney Collier	1,133	4%	10,171	4%		
Technical Site - Jefferson	729	3%	8,931	3%		
West Bank Campus	3,875	13%	34,221	12%		
Online	10,055	35%	81,538	29%		
Offsite	752	3%	3,255	1%		
College Total	29,087	100%	276,523	100%		

Note: Students may enroll in courses at multiple locations; the combined figure is more than headcount total.

Most Popular Majors



Top Twenty Most Popular Majors	2019-20		
Top Twenty Most Popular Majors	Number	Percent	
Nursing - Registered Nursing	3585	17.9%	
General Studies	2023	10.1%	
Business & Management	1298	6.5%	
Non-degree Seeking, No Major	1243	6.2%	
Business Administration	931	4.7%	
Non-degree: Dual Enrollment	921	4.6%	
Radiologic Technology	636	3.2%	
Criminal Justice	634	3.2%	
Undecided	495	2.5%	
Accounting	449	2.2%	
Physical Therapy Assistant	430	2.1%	
Nursing - Practical Nursing	411	2.1%	
Care & Development of Young Children	408	2.0%	
Transfer Degree - A.S.	372	1.9%	
Computer Information Tech	355	1.8%	
Transfer Degree - A.A.	308	1.5%	
Visual Communications-Graphic Design	249	1.2%	
Culinary Arts	228	1.1%	
Surgical Technology	220	1.1%	
Teaching Grades 1-5	211	1.1%	
Other Majors	4,594	23.0%	
Total	20,001	100%	

College-wide Enrollment by Program

Programs of Study	
	2019-20
English as a Second Language - DE	165
English as a Second Language - N	16
Non-degree Seeking, No Major	1,243
Non-degree: Dual Enrollment	921
Undecided	495
Uncommitted Students	2,840
Application Design	3
Business System Design	4
Cloud Computing	1
Computer Information Tech	355
Computer Network Tech	162
Information Security/Assurance	6
Information Tech Support	2
NET+ Certification	2
Web Site Design	29
Computer & Information Science	564
Barber-Styling	62
Cosmetology	148
Culinary Arts	228
Culinary Management	21
Entry Level Line Cook	14
Funeral Service Education	186
Pastry Arts	33
Personal & Culinary Services	692
Teaching Grades 1-5	211
Education	211
Archit/Design Construct Tech	100
AutoCAD	7
Civil & Construction Applied Engin	76
Design & Drafting Technology	88
Elect Engineering Technology	149
Electronics Service Technology	40
Instrumentation and Control	39
Engineering Technologies	499
American Sign Language Interp	101
Foreign Languages, Literatures	101
Care & Development of Young Chi	408
Child Development Associate	6
Family & Consumer/Human Scie	414
Paralegal Studies	1
Legal Professions & Studies	1

Programs of Study	
	2019-20
General Studies	2,023
Transfer Degree - A.A.	308
Transfer Degree - A.S.	372
Liberal Arts & Sciences, General	2,703
Science Laboratory Technology	63
Science Technologies/Technicia	63
Criminal Justice	634
Fire Science Technology	61
Homeland Security, Law Enforce	695
Carpentry	18
Electric Line Helper	6
Electrical Technology	0
Electrician: Commercial	60
Electrician: Residential	132
Electrician: Small Industrial	14
Marine/Maintenance Electrical Ap	1
Pipefitter Apprentice	0
Residential Construction	38
Construction Trades	269
A+ Certification	3
AC: Certified HVAC Technician	108
AC: Master HVAC/R Technician	59
Automotive Tech/Mech	211
Computer Electronics Service	31
Industrial Maintenance Tech	16
Mechanic & Repair Technologies	428
Machine Tool Technology	35
Precision Machining	0
Sheetmetal Apprentice	0
Welding	149
Precision Production	184
Digital Photography	33
Fine Arts	0
Interior Design	0
Kitchen and Bath Design	0
Visual Communications-Graphic D	249
Visual & Performing Arts	282

College-wide Enrollment by Program

	Į.
Programs of Study	2019-20
Certified Nursing Assistant	6
Diagnostic Medical Sonography	158
Dialysis Technician	2
Dietary Manager	0
Dietetics Technician	0
Electrocardiographic (EKG) Tech	3
EMT - Basic	47
EMT - Paramedic	116
Health Information Technology	105
Massage Therapy	58
Medical Coding	148
Medical Laboratory Technician	152
Medical Registration Specialist	82
Nuclear Medicine Technology	31
Nursing - Practical Nursing	411
Nursing - Registered Nursing	3,585
Occupational Therapy Assistant	182
Ophthalmic Medical Assistant	25
Pharmacy Technician	165
Phlebotomy Technician	7
Physical Therapy Assistant	430
Polysomnographic Technology	28
Radiation Therapy	64
Radiologic Technology	636
Respiratory Care Technology	127
Surgical Technology	220
Veterinary Technology	174
Health Professions & Programs	6,962

Programs of Study	
	2019-20
Accounting	449
Accounting Office Assistant	46
Administrative Office Technology	0
Banking & Lending Assistant	3
Business & Management	1,298
Business Administration	931
Entrepreneurship	66
Hospitality Management	156
Human Resources	53
Logistics Technology	23
Real Estate	65
Retail Management	3
Business, Management, Marketi	3,093
Total	20,001

Suggested Citation

Academic Year 2019-20 Enrollment Report, July 2020. (Office of Planning and Research), Delgado Community College, New Orleans.

Content Contact

Brian Auriti, MLIS Research Manager, Institutional Research baurit@dcc.edu

The Office of Planning and Research's staff provide the administration, faculty, and staff with data resources for use in decision making, assessment, and institutional effectiveness initiatives.

Additional resources

Statistical Reports in Docushare:

http://docushare3.dcc.edu/docushare/dsweb/View/Collection-79

Office Webpage:

http://www.dcc.edu/departments/ir/